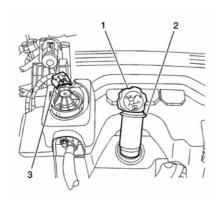
2007 Chevrolet EQUINOX

Submodel: LT | Engine Type: V6 | Liters: 3.4 Fuel Delivery: FI | Fuel: GAS

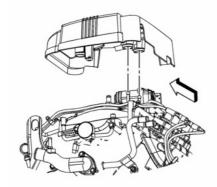
Fuel Injector Sight Shield Replacement

Removal Procedure



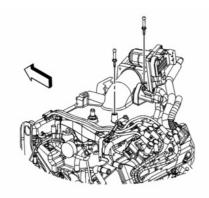
Click to Enlarge

- Remove the oil cap (1) and the oil filler tube (2).
- Disconnect the exhaust gas recirculation (EGR) electrical connector (3).



Click to Enlarge

3. Remove the injector sight shield from the studs.



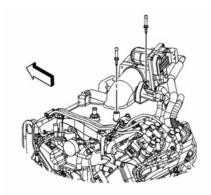
Click to Enlarge

4. If replacing the sight shield studs, remove the studs from the intake manifold.

Installation Procedure

Caution!

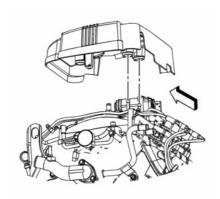
Refer to Fastener Notice in Cautions and Notices.



Click to Enlarge

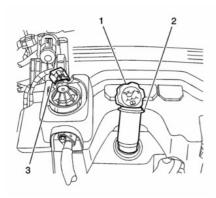
1. If the injector sight shield studs were removed, install the studs to the intake manifold.

TightenTighten the studs to 10 N·m (89 lb in).



Click to Enlarge

2. Install the injector sight shield to the studs.



Click to Enlarge

- 3. Connect the EGR electrical connector (3).
- Install the oil filler tube (2) and the oil cap (1).